

# Interim Results 2023

Zeist | August 24<sup>th</sup>, 2023

achmea 🔘



General overview

achmea 🖸

## First half of 2023 in brief

#### **JANUARY**

Interpolis campaign 'MisNiks' targeted at young people, continuing our contribution to the public debate on risks of smartphone use in traffic.

#### **FEBRUARY**

Investment of € 55 million in onshore wind energy via AIM Climate Infrastructure Fund.

#### **APRIL**

Achmea Bank starts collaboration with DMFCO by investing € 1.5 billion in residential mortgages via the MUNT hypotheken platform.

### JUNE

Finalised 11 regional health sketches ('regiobeelden') in accordance with the national Integral Care Agreement ('Integraal Zorgakkoord'), providing the foundation for transformation plans to achieve more accessible and affordable healthcare.



Dutch parliament approves new pension law. Achmea selects new IT-platform to enable transition of our clients in new pension system.



Earthquake hits Turkey, causing more than 50,000 casualties, Eureko Sigorta proactively engages with its customers to provide 'peace of mind'.





## Operational result increases to € 405 million

## Strong growth in both premium income and result

## Key messages

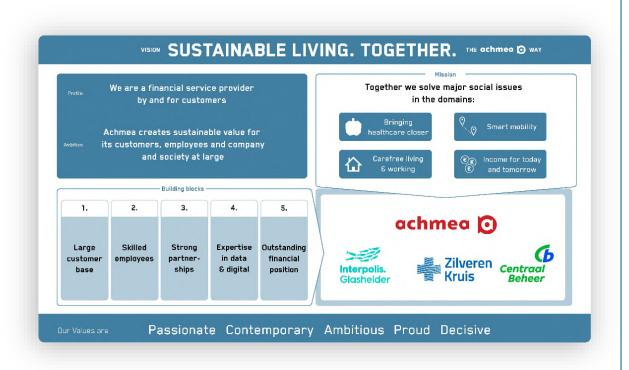
- Operational result increased by € 165 million due to higher insurance service result Non-Life, improved investment results and growth in interest margin at Retirement Services
- Premium growth in all segments; increase of € 1.5 billion (8%) to € 19.9
   billion, Volume AuM increased with 6% to € 206 billion
- Solvency robust at 195%; decrease due to higher healthcare costs and impact of reinsurance programme renewal
- Customer satisfaction remains high. Excellent NPS scores supported by investments in customer service & digitisation
- Expenses increased (+11%) due to inflation, business growth, strategic investments, legislation and higher personnel costs
- Financial reporting for the first time in accordance with new accounting standards (IFRS 9/17) impacts presentation of results; no change to underlying earning capacity and financial ambitions

Non-Life Netherlands Gross written premiums		
€ 2.6 billion	H1 202	22: € 2.5 billion
Health Netherlands Gross written premiums		
€ 15.8 billion	H1 2022: € 14.7 billion	
Pension & Life Netherla Gross written premiums	nds	
€ 0.5 billion	H1 2022: € 0.4 billion	
Retirement Services Ne	therlands	
AuM Total revenue Mortgage production Achmea Bank	€ 206 billion € 233 million € 1.1 billion	H1 2022: € 199 million
International Gross written premiums		
€ 1.0 billion	H1 2022: € 0.7 billion	



## Achmea stands for Sustainable Living. Together.

On track with our long-term strategic ambitions



#### Large customer base

- Premium growth in all segments with an increase of 8%, AuM totals € 206 billion
- Centralised CDD activities in 'Know Your Customer' shared service center

#### **Skilled employees**

- New employee recruitment site launched with high experience feedback scores
- Since July 2022, 39% of employees have applied for external training from our 'all you can learn'-education programme, on top of internal e-Learnings
- IT-activities with our nearshoring partners increased to > 440FTE in total

#### **Strong partnerships**

- Progress in regional healthcare transformation with local partners
- Continued growth of Interpolis Rabobank in business markets
- Mortgage portfolio Syntrus Achmea transferred to our service provider Quion

#### **Expertise in data & digital**

- Centraal Beheer winner of Data & Insights Company 2023 award
- Selection platform for future pension administration platform (AllVida)
- Expanding use of chatbots, developing 'Voice Robot' for handling peak loads in claims after storms

#### **Outstanding financial position**

- Solid capital position (195%)
- Operating result increased by € 165 million due to higher insurance service result Non-Life, better investment results and growth in interest margin at Retirement Services



## Sustainable value creation for stakeholders

## On track in realising our non-financial objectives

	Target 2025	On track	HY2023	FY2022
Improving customer satisfaction				
NPS-r Centraal Beheer (consumer market) <sup>1</sup>	Above market average		+24	+22
NPS-r Interpolis (consumer market) <sup>1</sup>	Above market average		+13	+12
NPS-r Zilveren Kruis (consumer market) <sup>1</sup>	Above market average		+8	+16
Making our investment portfolio more sustainable				
% reduction in CO <sub>2</sub> emissions from equities and corporate bonds <sup>2</sup>	32%		54.3%	63.7%
% energy label A or better real estate portfolio <sup>3</sup>	79%		58%	56%
Average energy label of mortgage portfolio	Avg. label B		С	С
Investments in green and social government and corporate bonds (in EUR billion)			1.9	1.5
Sustainable employment practices				
% women in top management <sup>4</sup>	35%		33%	30%
Employee engagement	≥ 8 (out of 10)		n.a.	8.1
Making our business operations more sustainable				
% reduction of CO <sub>2</sub> emissions <sup>5</sup> (net zero by 2030)	50%		57%	54%

- 1. Source: Centraal Beheer, Interpolis: average NPS over 4 quarters, Metrixlab for Achmea; Zilveren Kruis: MarketResponse
- 2. Reduction percentage as of 30/06/2023 compared to the market benchmark at year-end 2020
- 3. Based on book value
- 4. Executive Board, directors and senior management
- 5. CO<sub>2</sub> emissions from buildings, mobility, waste, paper, data centres and cloud services as compared to 2019. HY figures give a distorted picture due to seasonal influences throughout the year

## **Highlights first half 2023**

- Improved NPS scores due to speed of claims handling, customer appreciation of our employees and investments in data and digitisation
- Stimulating the energy transition via enhanced engagement programme with investee companies executed by Achmea Investment Management
- Continued focus on employee engagement, vitality and leadership; slight increase in ratio of women in senior management
- Reduction in carbon emissions from our own business operations on track; all-electric lease car policy approved and implementation started
- Realisation 2025 targets behind schedule, management action needed
- Focus is needed to be able to realise 2025 targets
- On track in realising our 2025 targets



## Our ambitions in addressing climate change

ecovadis

Transitioning towards net-zero CO<sub>2</sub> emissions across our activities

## Own operations (net zero by 2030)

- Reducing energy consumption, paper use, waste and mobility (car and air travel)
- Purchasing green electricity, generating renewable energy locally and realising an electric lease fleet
- Offsetting remaining CO<sub>2</sub> emissions through reforestation
- Embedding sustainability criteria in procurement

#### **Update H1 2023**

- Publication (updated) environmental policy, including full electric lease policy
- Gross CO<sub>2</sub> emissions: H1 2023 57% reduction compared to base year 2019 (FY 2022: 54%)
- Well on track to realise CO<sub>2</sub> reduction target of 31.4KTon by year end 2023

## Investment portfolio (net zero by 2040/2050)



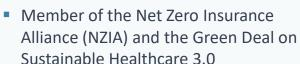
- Investing in making our real estate portfolio more sustainable; At least energy label A by 2030
- Helping customers making their homes more sustainable; Mortgage portfolio average energy label A by 2030
- Grow investments in green bonds and sustainable infrastructure

#### **Update H1 2023**

- Start new engagement programme targeting high-emitting companies
- Launch of a green loan component for mortgage customers to make their homes more sustainable (at a lower interest rate)
- € 55m investment in off shore wind energy via AIM Climate Infrastructure Fund

# KLIMAATCOMMITMENT FINANCIÈLE SECTOR

## Insurance portfolio (net zero by 2050)



- Products and services that help customers with climate mitigation and climate adaptation, such as coverage against flood risk
- Making the damage repair chain more sustainable
- Integration of sustainability criteria in healthcare procurement

#### **Update H1 2023**

- Developing transition plan for insurance underwriting; measurement CO<sub>2</sub> footprint motor portfolio and formulation corporate clients engagement approach
- Signatory of (Dutch) Manifest Sustainable Claims Repair







## Our social ambitions

## Contributing to a society in which everyone can participate



#### **Own operations**

- Diverse and inclusive workforce regarding gender equality, cultural diversity and work disability
- Skilled employees, for example by means of an unlimited training budget
- Healthy workplace, work-life balance and free health check
- High employee engagement
- Integrating human rights and labour standards in procurement and partnerships

#### **Update H1 2023**

- 33% women in top management
- More than 50% of employees have spent (part of) their personal 'climate budget'
- Publication Human Rights Statement, including our role as employer and buyer of goods and services



- Integration of social aspects into our investment process, including human rights and labour rights
- Engagement with companies to drive positive change

access to medicine index

- Exclusion of companies and countries that structurally violate international standards for example regarding human or labour rights standards
- Impact investing, such as investments in healthcare real estate

#### **Update H1 2023**

- Publication Human Rights Statement, including our role as investor
- Continued engagement on health and safety, including supporting resolutions
- Updated exclusion list for companies and countries



## Insurance portfolio



- Focus on safety and prevention and a society in which everyone can participate (a just transition)
- Offering products and services to work and live more sustainably
- Accessible, sustainable and affordable health care for everyone
- Helping customers to stay fit and healthy in a healthy living environment
- Helping customers in (preventing) payment problems and debts

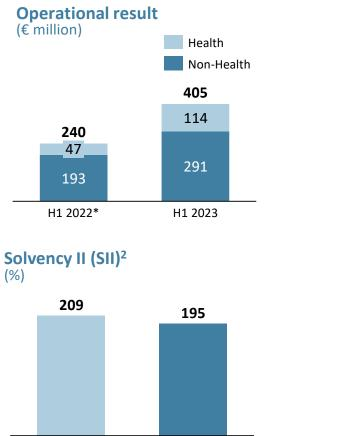
#### **Update H1 2023**

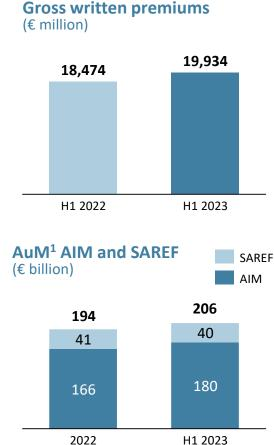
- Launch national campaign "Mis Niks" making young people aware of dangers of mobile phone use while cycling
- 11 regional health sketches completed (Integral Care Agreement) to realise more accessible and affordable care



## Value creation for our company: Operational result increases to € 405 million

Solid business performance. Solvency robust at 195%





- Operational result increased by € 165 million due to higher insurance service result Non-Life, better investment results and growth in interest margin at Retirement Services
- Premium growth in all segments; increase with € 1.5 billion (8%) to € 20 billion
- AuM increased with 6% to € 206 billion
- Solvency robust at 195%; decrease due to higher healthcare costs and impact of reinsurance programme renewal
- Expenses increased (+11%) due to business growth, strategic investments, inflation, legislation and higher personnel costs
- Financial reporting for the first time in accordance with new accounting standards (IFRS 9/17) impacts presentation of results; no change to underlying earning capacity and financial ambitions; no change to underlying earning capacity and financial ambitions

H1 2023



2022

<sup>&</sup>lt;sup>1</sup>Total assets under management after eliminations

<sup>&</sup>lt;sup>2</sup> Solvency II ratio after proposed payment of dividends and coupons

<sup>\*</sup> Revised based on IFRS 9 /17

## Operational result increases to € 405 million

Strong growth in both premium income and result

## Key messages

- Operational result increased by € 165 million due to higher insurance service result Non-Life, improved investment results and growth in interest margin at Retirement Services
- Premium growth in all segments; increase of € 1.5 billion (8%) to € 19.9 billion. AuM increased with 6% to € 206 billion
- Solvency robust at 195%; decrease due to higher healthcare costs and impact of reinsurance programme renewal
- Customer satisfaction remains high. Excellent NPS scores supported by investments in customer service & digitisation
- Expenses increased (+11%) due to inflation, business growth, strategic investments, legislation and higher personnel costs
- Financial reporting for the first time in accordance with new accounting standards (IFRS 9/17) impacts presentation of results; no change to underlying earning capacity and financial ambitions





Financial overview

achmea 🖸

## IFRS results from now on reported in accordance with IFRS 9/17

Change in operational result definition to maintain focus on the underlying developments of the results

#### **Transition to IFRS 9 /17**

- For the first time Achmea reports its results in accordance with IFRS 9/17. For more information about the updated KPI's, transition and restated figures 2022 we refer to the <u>Investor update IFRS 9 /17</u>
- Under IFRS 9/17 all movement in fair value of investments related to the insurance activities and movements in current value of insurance liabilities resulting from changes in the discount rates are included in P&L
- Movements on the financial markets can result in greater volatility in the result under IFRS 9/17. We have altered the definition of operational result in order to maintain focus on the underlying development of the results.
- We also adjusted the debt leverage ratio and combined ratio to accommodate the changes of IFRS 9/17
- Under the adjusted financial indicators the results will give comparable outcomes, whereby we maintain our ambitions for 2025
- The comparative figures for 2022 have been adjusted accordingly

#### Change in operational result definition

- Our new definition of operational result includes the expected return on our investments in excess of the expected interest accrual of our insurance liabilities.
- The impact of market movements (interest, spread, equities, real estate) and any other deviations from expected excess return will be reported separately in the non-operational result

### Bridge from operational result to profit before tax

#### IFRS 9/17 Operational result

Non-operational result

+/- non-operational finance result

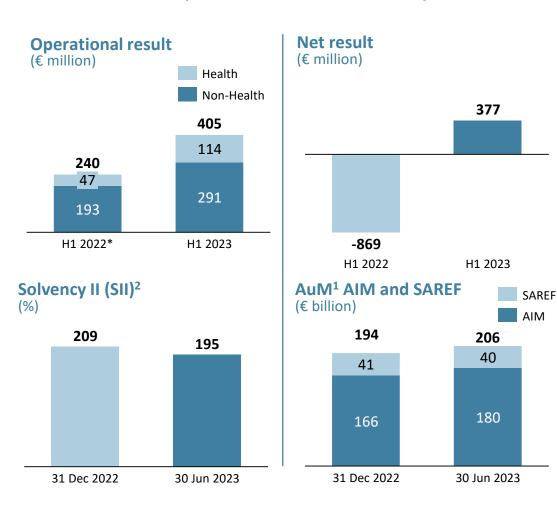
+/- M&A effects and reorganisation expenses

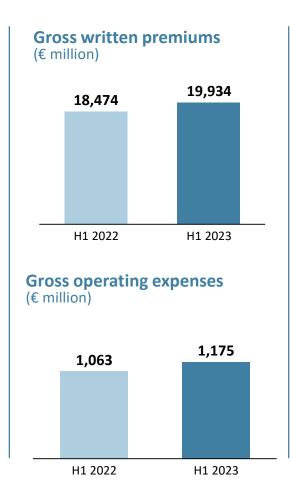
IFRS 9/17 result before tax



## Value creation for our company: Operational result increases to € 405 million

Solid business performance. Solvency robust at 195%





- Operational result increased by € 165 million due to higher insurance service result Non-Life, better investment results and growth in interest margin at Retirement Services
- Premium growth in all segments; increase with € 1.5 billion (8%) to € 20 billion
- AuM increased with 6% to € 206 billion
- Solvency robust at 195%; decrease due to higher healthcare costs and impact of reinsurance programme renewal
- Expenses increased (+11%) due to inflation, business growth, strategic investments, legislation and higher personnel costs
- Financial reporting for the first time in accordance with new accounting standards (IFRS 9/17) impacts presentation of results; no change to underlying earning capacity and financial ambitions



<sup>&</sup>lt;sup>1</sup>Total assets under management after eliminations

<sup>&</sup>lt;sup>2</sup> Solvency II ratio after proposed payment of dividends and coupons

## Operational result of € 405 million

## After exceptional financial market circumstances in 2022, markets were less volatile in the first half of 2023

Results by segment (€ million)	H1 2022	H1 2023
Non-Life NL	140	201
Pension & Life NL	194	134
Retirement services NL	2	10
International activities	-34	0
Other activities	-109	-54
Operational result (excl. Health NL)	193	291

Health NL	47	114
Basic	-31	62
Supplementary + other	78	52
Operational result	240	405

#### **Non-Life Netherlands**

- Operational result increased to € 201 million (H1 2022: € 140 million) due to better insurance service results
- Combined ratio improved further to 91.3% in the first half of 2023 (H1 2022: 93.8%)
- 4% premium growth from, amongst others, an increase in the number of commercial customers and premium indexations

#### **Pension & Life Netherlands**

- Operational result € 134 million; decrease due to lower insurance service result and lower financial result
- Insurance service result was impacted by higher indexations on pension contracts and lower release of CSM and risk adjustment
- Development of portfolio in line with our 'service book' strategy

#### **Retirement Services Netherlands**

- Focus on preparation of recently adopted 'Future Pensions Act' (WTP) and transition to this for our clients
- Total income up by 17% driven by growth in mortgage portfolio and higher interest margin
- AuM increased by € 12 billion from inflows (€ 6 billion) and market developments (€ 6 billion)
- Number of private customers Centraal Beheer grew by 3% to more than 430 thousand

#### **International activities**

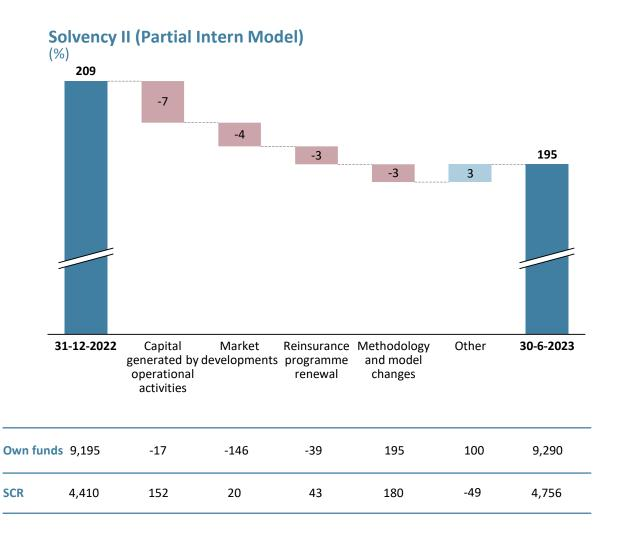
- Gross written premiums increased by 41% due to increase in number of customers and premium adjustments
- Operational result break-even and increased by € 34 million due to higher insurance service results in Greece as well as a lower impact of hyperinflation accounting combined with higher investment results on our Turkish activities

#### **Health Netherlands**

- Operational result for basic insurance improved in the current year, lower for supplementary insurance
- Premium growth mainly due to healthcare cost inflation and higher equalisation contribution for a lower number of persons insured



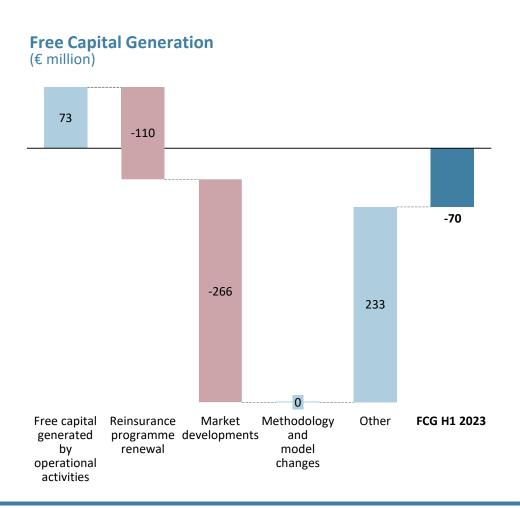
## Solvency II ratio of 195% remains robust



- Capital generation operational activities impacted by:
  - Positive contribution from investment results and release of capital at Pension and Life
  - Higher required capital from growth at Non-Life, in the mortgage portfolio at Achmea Bank and a negative contribution from higher (future) healthcare costs
- Market developments on balance had a negative impact driven by interest and spread developments and the increase in required capital due to changes in the investment portfolio and increased share prices
- Solvency II was negatively impacted by the increased net retention and higher premiums related to the reinsurance programme renewal
- Methodology and model changes contributed negatively due to the introduction of a sector wide countercyclical buffer at Achmea Bank that was partly compensated by the positive impact of a change in the contract boundary of disability
- Category "Other" includes the partial refinancing of Tier 2 capital, a decrease in the restriction of Tier 3 capital due to the increase in the SCR and a lower net DTA, and on balance had a positive impact on the Solvency II ratio



## FCG impacted by market developments and reinsurance programme renewal

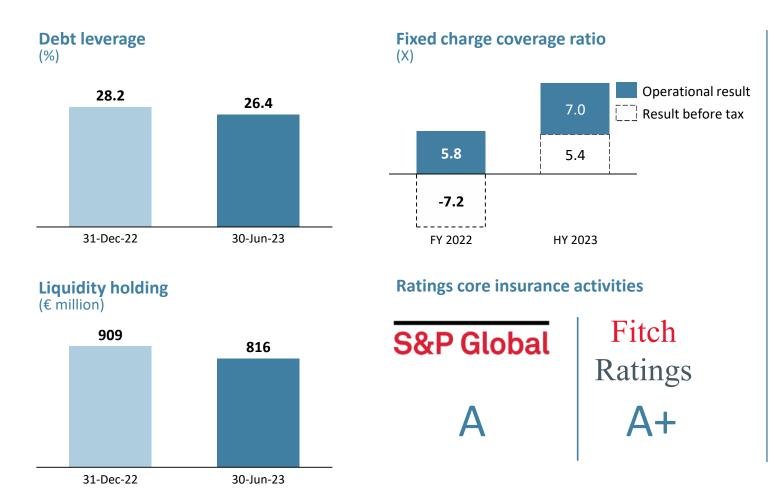


- Capital generation from the operational activities, including the release of capital from the service book Pension and Life, amounted to € 73 million. This figure includes a negative impact of € 80 million from required capital growth impact related to non-life and mortgages
- The increase in required capital due to the increased net retention and higher premiums for our reinsurance coverage had a negative impact of € 110 million
- Market developments, including interest and spread developments and the increase in required capital due to changes in the investment portfolio and increased share prices had a negative impact of € 266 million
- The category "Other", including a decrease in the restriction of Tier 3 capital due to the increase in the SCR and a lower net DTA had a positive impact of € 216 million
- The results and developments of the equity position of the Dutch healthcare activities are not included in the Free Capital Generation



## Holding liquidity robust, ratings confirmed with stable outlook

Debt leverage improved due to repayment of Tier 2 notes and improved equity



#### **Financial ratios**

- Debt leverage ratio decreased to 26.4 % due to the call and repayment of the € 500 million Tier 2 notes in April and higher equity, partly netted by the newly issued Tier 2 notes of € 300 million.
- FCCR increased to 7.0x (operational result) and 5.4x (result before tax) due to positive result development

### Liquidity

The liquidity of the holding has decreased to € 816 million mainly due to the call of € 500 million Tier 2 notes in April which were only partly refinanced by a new issuance of € 300 million. The liquidity remains well above the ambition of € 250-400 million

### **Ratings**

 Ratings have a 'stable' outlook reflecting leading market positions in Dutch P&C and Health market, and a strong capitalisation





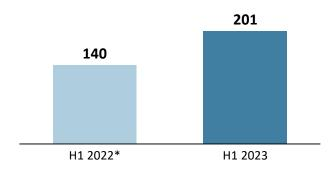
Appendix

achmea 🖸

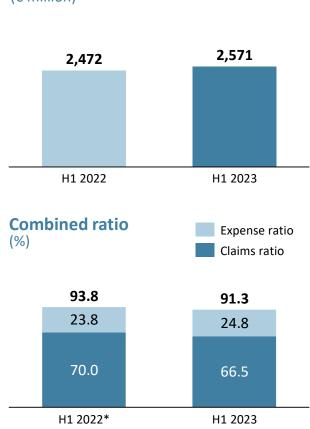


# Non-Life: Operational result increased due to better insurance service results; combined ratio improved to 91.3%

## Operational result (€ million)



## Gross written premiums (€ million)



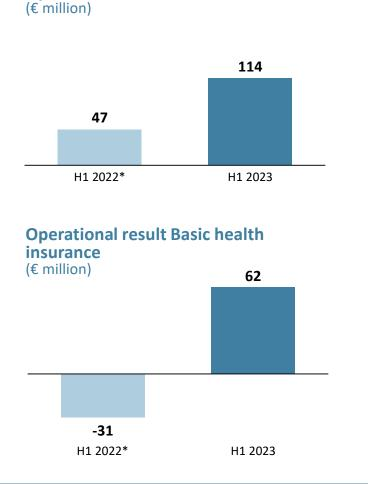
- Operational result increased to € 201 million (H1 2022:
   € 140 million) due to better insurance service results
- Combined ratio improved further to 91.3% in the first half of 2023
- 4% premium growth from, amongst others, an increase in the number of commercial customers and premium indexation
- Despite an increase in traffic intensity which results in a higher number of claims, the insurance service result improved as the first half of 2022 was impacted by major storm damage
- Improved result in Income Protection driven by lower claims in Group disability (WIA)

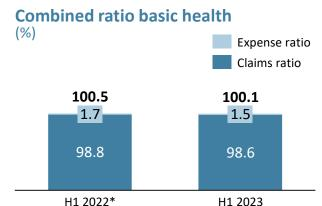


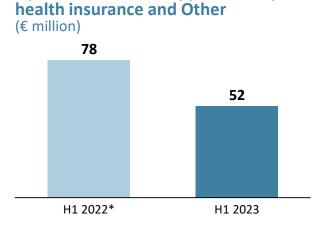


**Operational result** 

# Health: operational result increased to € 114 million; higher health care costs impacted Supplementary health insurance







**Operational result Supplementary** 

- Operational result increased primarily due to better investment result
- Operational result for basic health insurance improved, lower for supplementary health insurance
- Premium growth driven mainly by healthcare cost inflation and a higher equalisation fund contribution versus a smaller number of persons insured

#### **Basic health insurance**

 Operational result improved due to higher interest rates and spreads on fixed income securities.
 Insurance service result increased: higher cost due to healthcare cost inflation were compensated by higher equalisation fund contributions

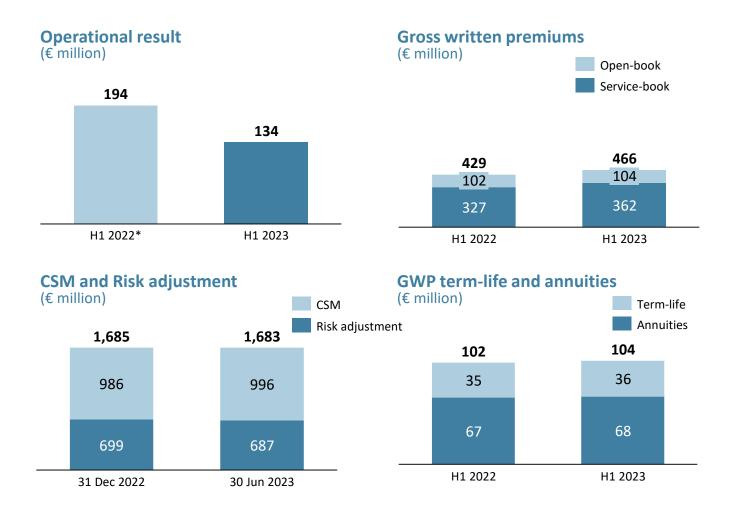
#### Supplementary health insurance

- Operational result decreased due to the lower number of insured combined with higher healthcare costs (primarily related to physiotherapy)
- Share of basic health customers with supplementary insurance cover stable at 79% (2022: 79%)





# Pension & Life: Operational result decreased driven by lower insurance service result and finance result



- Operational result € 134 million; decrease due to lower insurance service result and lower financial result resulting from the impact of changes in interest rates and spreads
- Insurance service result was affected by higher indexations on pension contracts and a smaller release of the CSM and risk adjustment

#### **Service-book Pension & Life**

Gross written premiums increased due to higher indexations

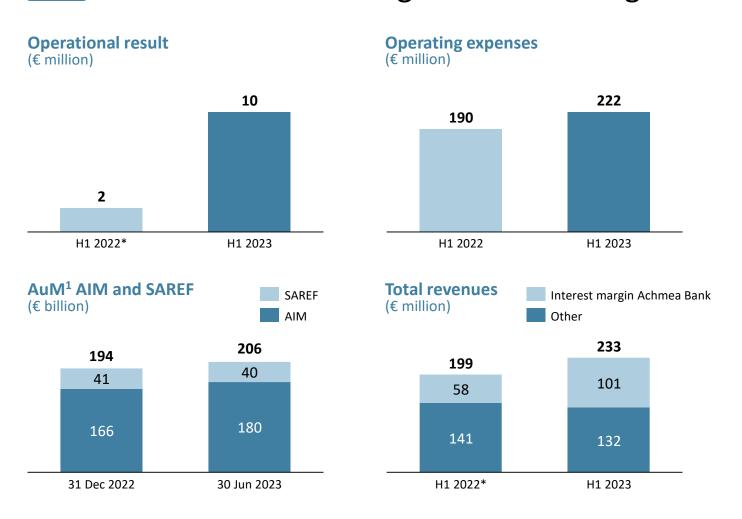
#### Term-life and annuities

 Premium income term life insurance stable with an increasing market share, reduction in premium income annuities and pensions





# Retirement Services: improved result due to higher interest margin at Achmea Bank whilst continuing with our strategic investments



#### **Achmea Bank**

 Result increased to € 30 million due to growth in mortgage portfolio and higher interest margin

## **Achmea Investment Management**

- Assets under management increased to € 180 billion due to new inflows and market value increases
- Result decreased to € 3 million negative, due to higher strategic investments related to the preparation for the new pension act and the new operating model, while revenues remained stable

#### **Achmea Pension Services**

 Negative result of € 18 million. Expenses increased as a result of investments in new IT systems and further preparations for the new pension act

### Syntrus Achmea Real Estate & Finance

- AuM in real estate and mortgages stable at € 40.4 billion
- Operational result decreased to € 2 million
- Total revenue increased to € 67 million (H1 2022: € 66 million), with growth in mortgages compensating a decrease in revenues from real estate due to lower valuations

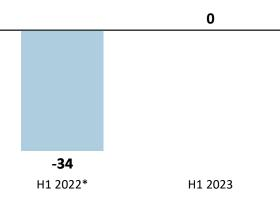


achmea 🖸

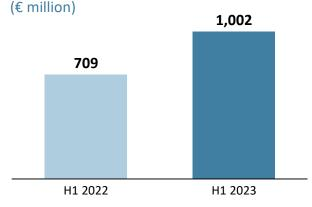


## International: Result improved to break-even with high premium growth

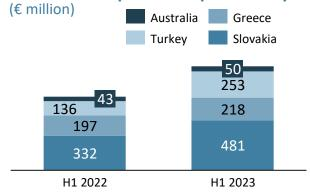




## Gross written premiums



### **Gross written premiums per country**

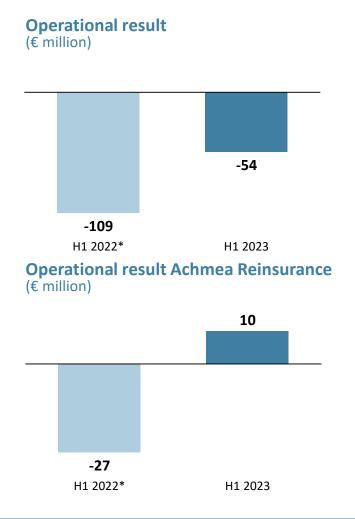


#### **International activities**

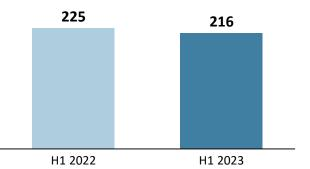
- Gross written premiums up 41% from increase in number of customers and premium adjustments
- Operational result break-even but increased by € 34 million
- Operational result in Greece increased to € 14 million (H1 2022: € 7 million negative) due to an increase in the number of insured persons and premium adjustments
- In Turkey operational result increased to € 7 million (H1 2022: € 6 million negative) due to lower hyperinflation effects than in the first half of 2022 and higher investment results. Higher claims due to the earthquake in February and sales of motor liability insurance with maximum premium as a result of new legislation had a negative impact on operational result
- Slovakia's operational result decreased slightly to € 12 million negative (H1 2022: € 11 million negative) owing to higher health care expenses, partly offset by the government contribution
- The operational result of Australia and Canada is negative and in line with last year



# Other activities: Operational result strongly improved due to higher result on reinsurance activities, lower expenses and higher investment income







### Other activities - Holding

- Other activities comprises the results of nonrecharged holding and shared service center expenses and financing costs of the group
- Improved holding result due to higher investment income and lower operational expenses

#### Other activities - Achmea Reinsurance

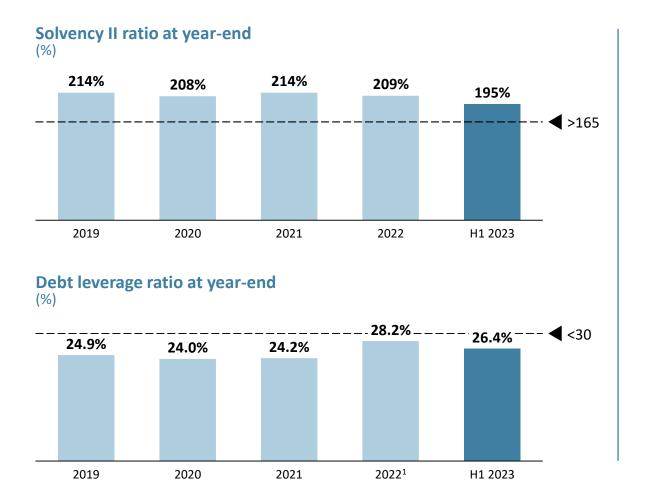
- Operational result increased due to higher average premiums in line with market developments and lower claims from weather calamities
- Decrease in gross written premiums mainly due to the impact of the lower dollar exchange rate, as part of the premiums are received in dollars, and more selective underwriting on incoming reinsurance contracts

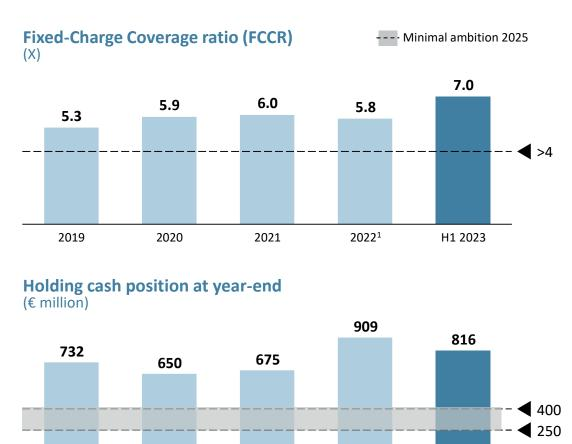
## Solvency robust and well above the minimal ambition

FCCR improved due to higher result, debt leverage decreased due to partial refinancing of €500 million Tier 2

2019

2020





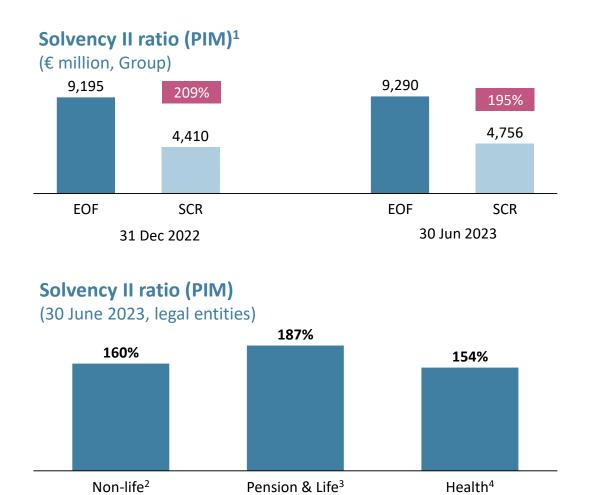
2021

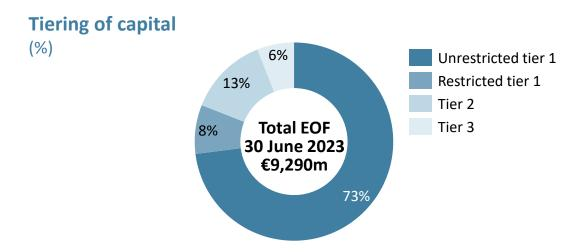
2022



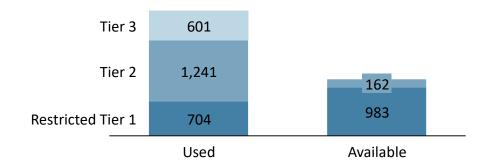
H1 2023

## Strong Solvency II position





## Available issuance capacity within tiering limits (30 June 2023, € million)



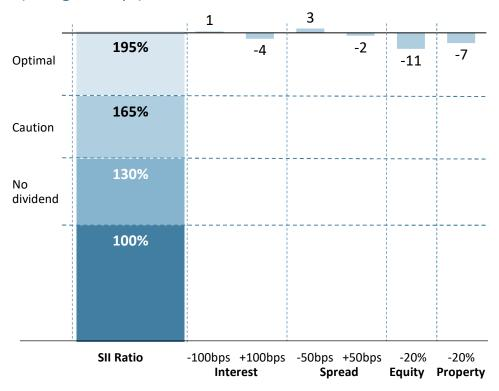


<sup>&</sup>lt;sup>1</sup>After proposed dividends and coupons on hybrids | <sup>2</sup>Achmea Schadeverzekeringen N.V. (excluding Hagelunie N.V.)

 $<sup>^3</sup>$  Achmea Pensioen- en Levensverzekeringen N.V. |  $^4$  Achmea Zorgverzekeringen N.V.

## Solvency II ratio sensitivities are well within tolerance levels

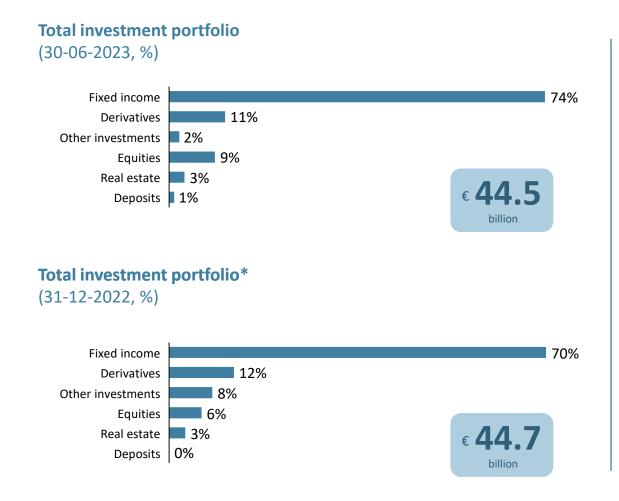
## Solvency II Sensitivities per 30 June 2023 (change in %-pt)



- Sensitivities are calculated based on the partial internal model which includes market risk as of 1 July 2018
- Spread sensitivities are calculated using parallel shocks. The sensitivities can be different in case of disparity in the spread movements
- Interest rate sensitivities are limited and in line with our policy bandwidth
- Limited spread sensitivity as spread impact on assets is mitigated by impact VA on liabilities

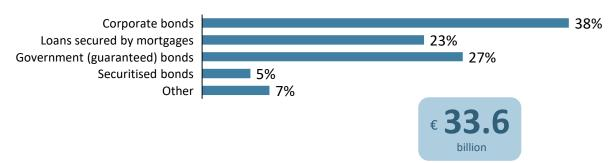


## Gradual optimisation of our investment portfolio



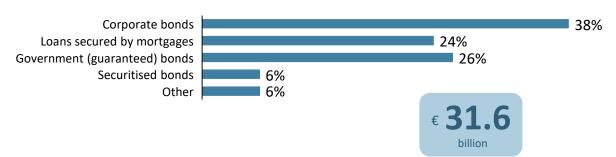
## Fixed income portfolio

(30-06-2023, %)



#### Fixed income portfolio\*

(31-12-2022, %)





## CSM of € 1.2 billion mainly relates to our Life and long-term Non-Life business

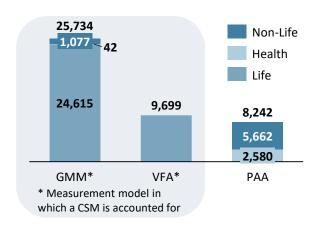
Interest

accrual

30-6-2023

CSM release is one of the long-term contributors to future profits

## Insurance liabilities by measurement model¹ (€ million, 30 June 2023)



## -36 -30 -30 1,180

Changes

related

service

**Movements in CSM** 

**31-12-2022** Release

related to

service

(€ million, 30 June 2023)

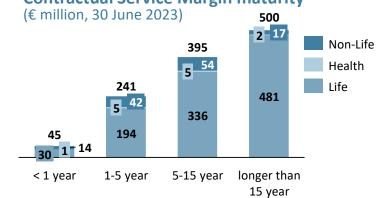
## **Contractual Service Margin maturity**

past/current to future



**Contractual Service Margin by business line** 

(€ million, 30 June 2023)

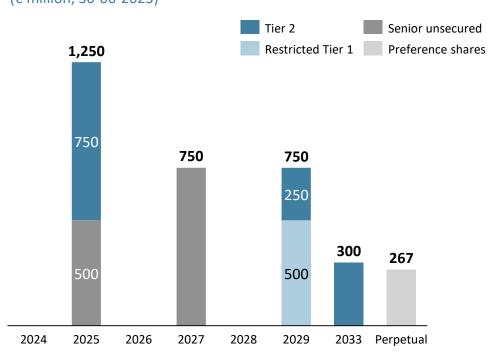


- The Life liabilities are measured by either the General Measurement Model (GMM) or the Variable Fee Approach (VFA), as well as the long-term Non-Life liabilities (mostly income protection)
- Short-term Non-Life (P&C) and Health are measured via the PAA model. Under this simplified approach no separate CSM is accounted for
- The CSM release is one of the long-term contributors to future profits. It however does not take into account our short-term business and renewals thereof, release risk adjustment, insurance finance results (spreads) and non-insurance activities
- The CSM, primarily related to our life business, has decreased slightly during 2023. The main drivers of this development are the release related to the provision of insurance coverage and the impact of changes in estimates related to future service
- The main part of our CSM is expected to be released after 5 years given the long-term nature of the underlying insurance contracts



## Well-distributed maturity profile and good access to capital markets

## Maturity profile capital instruments Achmea (€ million, 30-06-2023)



Instrument	Tiering under SII	Comments
Perpetual €750 mln @ 4.25%	Tier 2	Callable from February 2025
Senior Unsecured €500 mln @ 3.625%	Debt	Maturity November 2025
Senior Unsecured €750 mln @ 1.5%	Debt	Maturity May 2027
€500 mln Perpetual Restricted Tier 1 @ 4.625%	Tier 1	Callable as of March 2029
€250 mln Tier 2 @2.5%	Tier 2	Maturity September 2039 Callable as of June 2029
€300 mln Tier 2 @6.75%	Tier 2	Maturity December 2043 Callable as of June 2033
Preference shares €267 mln @ 5.5%	Tier 1 (grandfathered)	Coupon reset in January 2024
Credit facility €1,000 mln (undrawn)	Debt	Maturity March 2026



## Disclaimer

All figures in this presentation are unaudited.

Elements of this presentation contain or may contain information about Achmea B.V. within the meaning of Article 7(1) to (4) of EU Regulation No 596/2014 (Market Abuse Regulation).

Some of the statements in this presentation are not (historical) facts, but are forward-looking statements based on management's current views and assumptions and involve known and unknown risks and uncertainties. Therefore, the actual results, performance or events may differ materially from those expressed or implied in such statements.

The actual results of Achmea B.V. may differ from those in such statements due to, without limitation: (1) changes in general economic conditions, (2) changes in the conditions in the markets in which Achmea B.V. is active, (3) changes in the performance of financial markets, (4) consequences of a potential (partial) break-up of the euro or European Union countries leaving the European Union, (5) changes in the sales of insurance and/or other financial products, (6) changes in investor, customer and competitor behaviour, (7) changes in laws and regulations and the interpretation and application thereof, (8) ) changes in the policies and actions of governments and/or regulatory authorities, (9) changes in conclusions with regard to accounting assumptions or methodologies, (10) adverse developments in legal and other proceedings and/or investigations or sanctions taken by supervisory authorities, (11) changes in the availability of, and costs associated with, sources of liquidity as well as conditions in the credit markets generally, (12) changes in the frequency and severity of insured loss events, (13) changes affecting mortality and morbidity levels and trends, (14) catastrophes and terrorist-related events, (15) risks related to mergers, acquisitions, or divestments, (16) changes in credit and financial strength ratings, (17) the unavailability and/or unaffordability of reinsurance, (18) other financial risks such as currency movements, interest rate fluctuations, liquidity, or credit risks and the impact thereof on the measurement of our (insurance) liabilities and investments, (19) technological developments, (20) changes in the implementation or execution of ICT systems or outsourcing and (21) the other risks and uncertainties contained in recent public disclosures made by Achmea B.V..

Any forward-looking statements made by or on behalf of Achmea B.V. speak only as of the date they are made, and Achmea B.V. assumes no obligation to publicly update or revise any forward-looking statements, whether as a result of new information or for any other reason.

Achmea B.V. has taken all reasonable care in the reliability and accurateness of this presentation. Nevertheless, information contained in this presentation may be incomplete or incorrect. Achmea B.V. does not accept liability for any damages resulting from this presentation in case the information in this presentation is incorrect or incomplete.





In case of questions, please contact: investors@achmea.com